Rubrics Emerging Markets Fixed Income UCITS Fund (Class D USD)

Objective

The Rubrics Emerging Markets Fixed Income UCITS Fund (the "Fund") aims to maximise risk-adjusted returns by investing in emerging markets government and corporate bonds. It is a total return, non-benchmarked fund with a strong capital preservation emphasis. The Fund's use of dynamic risk budgeting and active allocation processes to sub-asset classes in both local and hard currency emerging markets debt should allow the fund the flexibility to create alpha across different market conditions.

Performance

Past performance is no guarantee of future returns. Source: Rubrics Asset Management and Bloomberg. All performance is calculated on a NAV-to-NAV basis and is as at the last business day of the month.

Cumulative performance since (15 March 2010)



Monthly performance since 2021

	J	F	Μ	А	Μ	J	J	А	S	0	Ν	D	Year	Primary Index
2021	-0.66	-1.30	-0.62	1.15	1.07	-0.68	-0.37	0.09	-1.39	0.02	-1.36	0.32	-3.71	-4.75
2022	-0.43	-0.23	-0.41	-1.60	0.64	-1.84	-0.10	-0.73	-1.92	-0.01	1.59	1.09	-3.93	-12.74
2023	2.26	-1.45	2.63	0.47	-0.60	1.05	0.58	-0.98	-1.63	-0.83	2.74	2.21	6.51	10.25
2024	-0.50	-0.92	0.27										-1.15	-0.30

Net performance

	1 month	3 months	6 months	1 year	3 years*	5 years*	10 years*	Since launch*
Fund	0.27%	-1.15%	2.94%	1.78%	-0.02%	0.05%	1.31%	1.75%
Primary Index	0.83%	-0.30%	8.04%	6.23%	-1.28%	0.89%	1.69%	3.12%
			* Aı	nnualised ret	urns are perio	d returns re-s	scaled to a per	iod of 1 year

Rolling 12-month performance to most recent quarter end (31 March 2024)

	Q1 2023 - Q1 2024	Q1 2022 - Q1 2023	Q1 2021 - Q1 2022	Q1 2020 - Q1 2021	Q1 2019 - Q1 2020
Fund	1.78%	0.44%	-2.23%	3.96%	-3.51%
Primary Index	6.23%	-2.97%	-6.64%	12.25%	-3.24%

Risk factors you should consider before investing

The value of investments and any income derived are subject to market and exchange rate movements and may fall as well as rise. Investors may not get back the full amount invested. Investing in investment funds is subject to market risks. Past performance results are no indication of future results. Past performance results over periods of less than twelve months are an especially unreliable indicator for future returns due to the short comparison period. Any subscription fees charged by intermediaries are not included in the performance figures. All figures and information are given without any warranty and errors are reserved. Details of the fees and expenses payable to the Fund's services providers and advisors are set out in the relevant supplements to the Fund prospectus.

** Minimum investments and fees may vary according to currency and share class



Morningstar Ratings™ as at February 2024

Fund facts

Entity name	Rubrics Global UCITS Funds PLC
Inception date	15 March 2010
Index	50% Bloomberg EM Local (Unhedged) and 50% Bloomberg EM USD Agg (USD Hedged)
Minimum investment (USD)	500
Subscription	Daily
Redemption	Daily
Other available currencies	CHF, EUR, GBP

Key data †

Fund assets (USD)	\$6 million
NAV (USD)	127.5200
Total return since inception	27.52%
Annualised return since inception	1.75%
Annualised standard deviation	3.67%
Number of securities	23
Average coupon	2.91%
Average duration (years)	3.29
Average yield to maturity	5.15%
Average portfolio credit rating	A
Portfolio ESG rating (MSCI)	A

Fees**

Management fee	1.25	5%
Performance fee	Nc	ne

Fund codes

ISIN	IE00B64S7Y42
SEDOL	B64S7Y4
Bloomberg	RGEMFID
CUSIP	GB107B 134

** Minimum investments and fees may vary according to currency and share class

 $\ensuremath{^+}$ The values stated are calculated based on the fund inception date as of 15/03/2010



Rubrics Emerging Markets Fixed Income UCITS Fund (Class D USD)

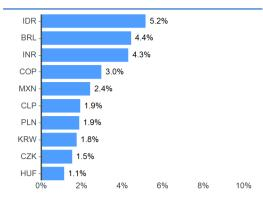
Fund commentary

Despite developed market bond yields falling and the US Dollar strengthening, emerging market assets generally performed well in March, as positive correlation between risky and free risk assets returned to markets.

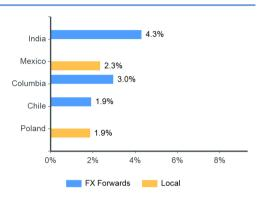
Wen in Wardh, as positive colreated research with a seven renot while local currency markets experienced negative returns. The Fund generated a positive return, with hard currency assets acting as the predominant contributor. Though signs of a strong US economy remain, the Fed's mid-March meeting with updated dot plot and a somewhat dovish press conference from chair Powell soothed the market and allowed treasury yields to fall from their highs. Despite yields ending the month lower, the US Dollar strengthened. The JP Morgan EM FX index was 0.42% (hower, and the Bloomberg Barclays EM USD index spread was 13bps tighter on the month to 263bps. Local government bond yields were 8bps higher over the course of the month. China's National People's Congress took place in Beijing early March, where the ruling party set a growth rate of around 5% for 2024, seen as ambitious by some especially in light of ongoing property troubles. That ailing part of the economy remains a drag as China accused Evergrande of \$78bn fraud, among the worst ever. Chinese government bond yields continued to fall. The 10-year Chinese government bond, which in February hit ts lowest yield level since 2002, continued to fall. The bond ended March 6bps lower at 2.29%. The remninbi fell 0.7% as ambiguous messages from the PBOC regarding the yuan's daily reference rate created uncertainty for traders. Asian currencies were broadly weaker with the Indonesian Rupiah more than unwinding the prior month's rally, falling 1.1% in March, while the Indian Rupee ended a three-month surge by weakening 0.5% as political tensions rise ahead of elections this year. Latin American currencies continued to lead the way in the EM space with the Mexican Peso reaching a 9-year high in March. The carry trade, benefitting from the BoJ's dovish rhetoric, was unharmed by Banxico's 25bp interest rate cut, the bank's first since 2021, which was seen as hawkish. Colombia accelerated its easy cycle by cutting rates by 50bps to 12.25%, following a 25bp cut in

March after the central bank maintained rates and saw inflation expectations fall. The Fund increased its local currency exposure marginally to 27.7% in March. The local currency exposure is predominantly in local currency bonds with a duration of around 2. On the hard currency side, the Fund is heavily weighted to high quality liquid assets.

NON-US dollar FX exposure



Top five countries* (ex cash equivalents)



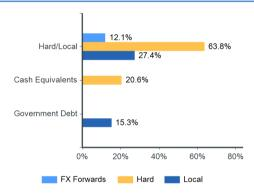
Market commentary

Global equities continued to set new highs throughout March while government bond yields and credit spreads rallied. Though some central banks kept markets waiting for a change of direction, two moved interest rates in opposite directions. While hopes for a March Federal Funds rate cut had been extinguished long before the meeting, market participants were focused on the mid-month policy update for clues of direction later this year and next. The updated dot plot, the central bank's interest rate projections, reiterated a median expectation of three rate cuts this year, though one rate cut was removed from 2025. This, combined with Powell's sanguine press conference eased investor concerns of unwanted monetary tightening, with the chair dismissive of recent hot CPI prints. The US economy remained resilient in March with both the service and manufacturing sectors continuing to expand and the jobs market, illustrated by a nonfarm payroll print of 275k. Inflation was again stronger than expected with core CPI topping forecasts for a second consecutive month. The US treasury curve bull flattened over the month with the 2-year unchanged while 10- and 30-year bond yields falling 5, 11 and 8bps respectively. The German Bund market fared even better than Treasuries with 2,10 and 30yr Bund yields falling 5, 11 and 8bps respectively in March. Eurozone inflation data continued to track below the ECE's expectations as pressure for a June rate cut mounts, after the central bank maintained rates at the March meeting. Manufacturing and construction sectors continued to struggle in Germany as data revealed construction orders plunged by 7.4% MM in January. In the UK, inflation cut rates later this year, after also holding rates steady at their March meeting. Gills outperformed on this with the 0Jor yield falling 19bps on the month. Elsewhere, the Bank of Japan ended an eight-year experiment with negative interest rates with their first hike since 2007. The bank, also announcing an end to yield curve control and purchases of eq

Top five issuers (ex cash equivalents)

United States of America	63.9%
World Bank Group/The	8.5%
United Mexican States	2.4%
Republic of Poland	1.9%
Czech Republic	1.5%

Hard/Local currency exposure*



*Totals may not equal 100% due to rounding



Rubrics Emerging Markets Fixed Income UCITS Fund (Class D USD)

Important information

Rubrics Global UCITS Funds Pic is a variable capital umbrella investment company with segregated liability between sub-funds; incorporated with limited liability in Ireland under the Companies Acts 2014 with registration number 426263; and authorised by the Central Bank of Ireland pursuant to the European Communities (Undertakings for Collective Investor Information only and does not constitute an offer or solicitation to deal, whether directly or indirectly, in any particular fund. Nothing in this document should be taken as an expressed for implied indication, representation, warranty or guarantee of performance whether in respect of income or capital growth. No warranty or representation is given as to the accuracy or completeness of this document and no liability is accepted for any renors or omissions that the document may contain. The Key Investor Information Documents (KILDS²) and prospectus (Ireland). Limited (the "Management Company): any their segregated liability between sup-funded in Ireland on I6 August, 2013 under registration number 377914. The investment manager of Rubrics Global UCITS Funds Pic is Rubrics Asset Management (Ireland) Limited (the "Investment Manager²). The Investment Manager is a private company registered in Ireland on Regulated by the Central Bank of Ireland in the conduct of financial services (reference number: C173854). Details about the extent of its available on request. Rubrics Asset Management (UK) Limited is an appointed representative of Laven Adviors LLP, which is authorised and regulated by the Central Bank of Ireland in the conducts to retail Cinden and/or tis content providers; (2) may not be copied or distributed; and (3) is not warranted to be accuracie, complet or timely. Neither Momingstar nor its content providers; (2) may not be copied or distributed; and (3) is not warranted to be accuracie, complet or finely. Neither Momingstar nor its content providers; (2) may not be copied or distributed; and (3) is not warranted to be accuracie, complet, the financi

