Rubrics Emerging Markets Fixed Income UCITS Fund (Class B EUR)

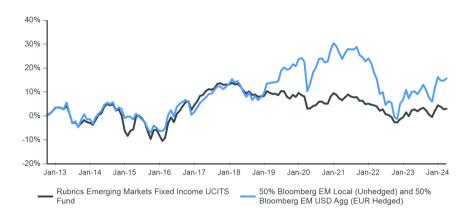
Objective

The Rubrics Emerging Markets Fixed Income UCITS Fund (the "Fund") aims to maximise risk-adjusted returns by investing in emerging markets government and corporate bonds. It is a total return, non-benchmarked fund with a strong capital preservation emphasis. The Fund's use of dynamic risk budgeting and active allocation processes to sub-asset classes in both local and hard currency emerging markets debt should allow the fund the flexibility to create alpha across different market conditions.

Performance

Past performance is no guarantee of future returns. Source: Rubrics Asset Management and Bloomberg. All performance is calculated on a NAV-to-NAV basis and is as at the last business day of the month.

Cumulative performance since (09 October 2012)



Monthly performance since 2021

	J	F	M	Α	M	J	J	Α	S	0	N	D	Year	Primary Index
2021	-0.68	-1.32	-0.70	1.14	1.07	-0.70	-0.38	0.08	-1.41	0.00	-1.33	0.21	-3.99	-4.93
2022	-0.44	-0.22	-0.52	-1.66	0.57	-1.99	-0.32	-0.90	-2.11	-0.14	1.43	0.79	-5.43	-13.97
2023	2.06	-1.56	2.45	0.35	-0.74	0.90	0.50	-1.09	-1.71	-0.91	2.64	2.12	4.99	8.92
2024	-0.57	-0.98	0.19										-1.35	-0.48

Net performance

	1 month	3 months	6 months	1 year	3 years*	5 years*	10 years*	Since launch*
Fund	0.19%	-1.35%	2.47%	0.62%	-1.14%	-1.17%	0.26%	0.26%
Primary Index	0.77%	-0.48%	7.53%	5.12%	-2.27%	0.28%	1.38%	1.28%

* Annualised returns are period returns re-scaled to a period of 1 year

Rolling 12-month performance to most recent quarter end (31 March 2024)

	Q1 2023 - Q1 2024	Q1 2022 - Q1 2023	Q1 2021 - Q1 2022	Q1 2020 - Q1 2021	Q1 2019 - Q1 2020
Fund	0.62%	-1.50%	-2.50%	3.41%	-5.61%
Primary Index	5.12%	-4.53%	-6.97%	12.25%	-3.24%

Risk factors you should consider before investing

The value of investments and any income derived are subject to market and exchange rate movements and may fall as well as rise. Investors may not get back the full amount invested. Investing in investment funds is subject to market risks. Past performance results are no indication of future results. Past performance results over periods of less than twelve months are an especially unreliable indicator for future returns due to the short comparison period. Any subscription fees charged by intermediaries are not included in the performance figures. All figures and information are given without any warranty and errors are reserved. Details of the fees and expenses payable to the Fund's services providers and advisors are set out in the relevant supplements to the Fund prospectus.

Fund facts

Entity name	Rubrics Global UCITS Funds PLC
Inception date	09 October 2012
Index	50% Bloomberg EM Local (Unhedged) and 50% Bloomberg EM USD Agg (EUR Hedged)
Minimum investment (EUR)	5,000,000
Subscription	Daily
Redemption	Daily
Other available currencies	CHF, GBP, USD

Key data †

Fund assets (USD)	\$6 million
NAV (EUR)	102.9900
Total return since inception	2.99%
Annualised return since inception	0.26%
Annualised standard deviation	3.76%
Number of securities	23
Average coupon	2.91%
Average duration (years)	3.29
Average yield to maturity	5.15%
Average portfolio credit rating	A
Portfolio ESG rating (MSCI)	A

Fees**

Management fee	0.50%
Performance fee	None

Fund codes

ISIN	IE00B61DFJ38
SEDOL	B61DFJ3
Bloomberg	RGEMFIB

^{*} Minimum investments and fees may vary according to currency and share



^{**} Minimum investments and fees may vary according to currency and share class

 $[\]dagger$ The values stated are calculated based on the fund inception date as of 09/10/2012

Rubrics Emerging Markets Fixed Income UCITS Fund (Class B EUR)

Fund commentary

Despite developed market bond yields falling and the US Dollar strengthening, emerging market assets generally performed well in March, as positive correlation between risky and free risk assets returned to markets.

Hard currency assets generated positive returns over the month while local currency markets experienced negative returns. The Fund generated a positive return, with hard currency assets acting as the predominant contributor. Though signs of a strong US economy remain, the Fed's mid-March meeting with updated dot plot and a somewhat dovish press conference from chair Powell soothed the market and allowed treasury yields to fall from their highs. Despite yields ending the month lower, the US Dollar strengthened. The JP Morgan EM FX index was 0.42% lower, and the Bloomberg Barclays EM USD index spread was 13bps tighter on the month to 263bps. Local government bond yields were 8bps higher over the course of the month. China's National People's Congress took place in Beijing early March, where the ruling party set a growth rate of around 5% for 2024, seen as ambitious by some especially in light of ongoing property troubles. That ailing part of the economy remains a drag as China accused Evergrande of \$78bn fraud, among the worst ever. Chinese government bond yields continued to fall. The 10-year Chinese government bond, which in February hit its lowest yield level since 2002, continued to fall. The bond ended March 6bps lower at 2.29%. The renminbi fell 0.7% as ambiguous messages from the PBOC regarding the yuan's daily reference rate created uncertainty for traders. Asian currencies were broadly weaker with the Indonesian Rupiah more than unwinding the prior month's rally, falling 1.1% in March, while the Indian Rupee ended a three-month surge by weakening 0.5% as political tensions rise ahead of elections this year. Latin American currencies continued to lead the way in the EM space with the Mexican Peso reaching a 9-year high in March. The carry trade, benefitting from the BoJ's dovish rhetoric, was unharmed by Banxico's 25bp interest rate cut, the bank's first since 2021, which was seen as hawkish. Colombia accelerated its easy cycle by cutting rates by 50bps to 12.25%, following a 25bp cut in January and a pau

March after the central bank maintained rates and saw inflation expectations fall.

The Fund increased its local currency exposure marginally to 27.7% in March. The local currency exposure is predominantly in local currency bonds with a duration of around 2. On the hard currency side, the Fund is heavily weighted to high quality liquid assets.

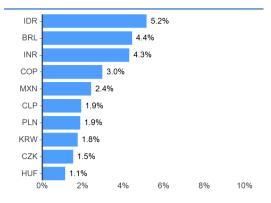
Market commentary

Global equities continued to set new highs throughout March while government bond yields and credit spreads rallied. Though some central banks kept markets waiting for a change of direction, two moved interest rates in opposite directions. While hopes for a March Federal Funds rate cut had been extinguished long before the meeting, market participants were focused on the mid-month policy update for clues of direction later this year and next. The updated dot plot, the central bank's interest rate projections, reiterated a median expectation of three rate cuts this year, though one rate cut was removed from 2025. This, combined with Powell's sanguine press conference ease investor concerns of unwanted monetary tightening, with the chair dismissive of recent hot CPI prints. The US economy remained resilient in March with both the service and manufacturing sectors continuing to expand and the jobs market, illustrated by a nonfarm payroll print of 275k. Inflation was again stronger than expected with core CPI topping forecasts for a second consecutive month. The US treasury curve bull flattened over the month with the 2-year unchanged while 10- and 30-year bond yields fell 5 & 4 bps respectively. The German Bund market fared even better than Treasuries with 2,10 and 30yr Bund yields falling 5, 11 and 8bps respectively in March. Eurozone inflation data continued to track below the ECB's expectations as pressure for a June rate cut mounts, after the central bank maintained rates at the March meeting. Manufacturing and construction sectors continued to struggle in Germany as data revealed construction orders plunged by 7.4% MM in January. In the UK, inflation cooled more than expected to reach the slowest pace since 2021. Such easing of price pressures has allowed the BoE to cut rates later this year, after also holding rates steady at their March meeting. Gilts outperformed on this with the 10yr yield falling 19bps on the month. Elsewhere, the Bank of Japan ended an eight-year experiment with negative interest rates

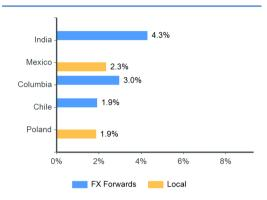
Top five issuers (ex cash equivalents)

United States of America	63.9%
World Bank Group/The	8.5%
United Mexican States	2.4%
Republic of Poland	1.9%
Czech Republic	1.5%

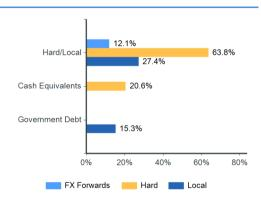
NON-US dollar FX exposure



Top five countries* (ex cash equivalents)



Hard/Local currency exposure*



*Totals may not equal 100% due to rounding



Fund Fact Sheet | March 2024

Rubrics Emerging Markets Fixed Income UCITS Fund (Class B EUR)

Important information

Rubrics Global UCITS Funds Plc is a variable capital umbrella investment company with segregated liability between sub-funds; incorporated with limited liability in Ireland under the Companies Acts 2014 with registration number 426263; and authorised by the Central Bank of Ireland pursuant to the Uropean Communities (Undertakings for Collective Investment in Transferable Securities) Regulations 2011, as amended). This document is for information only and does not constitute an offer or solicitation to deal, whether directly or indirectly, in any particular fund. Nothing in this document should be taken as an expressed or implied indication, representation, systems as to the accuracy or completeness of this document and no liability is accepted for any errors or omissions that the document may contain. The Key Investor Information Documents ("KIIDS") and prospectus (ireland). Limited (the "Management Company) is private limited company, incorporated in Ireland on 16 August, 2013 under registration number 377914. The investment manager of Rubrics Global UCITS Funds Plc is Rubrics Asset Management (Ireland). Limited (the "Investment Manager"). The Investment Manager is a private company registered in Ireland on 16 August, 2013 under registration number 377914. The investment Manager is a private company registered in Ireland on 16 August, 2013 under registration number 377914. The investment Manager is a private company registered with relative to a private company registered in Ireland on 16 August, 2013 under registration number 377914. The investment Manager is a private company registered in Ireland on 16 August, 2013 under registration number 377914. The investment Manager is a private company registered in Ireland on 16 August, 2013 under registration number 377914. The investment Manager is a private company registered in Ireland in the conduct of Ireland in Ireland Ireland in Ir

